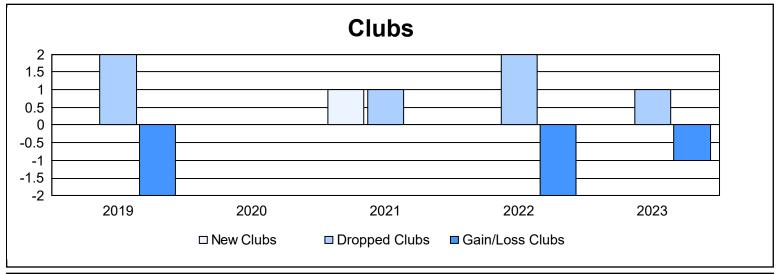
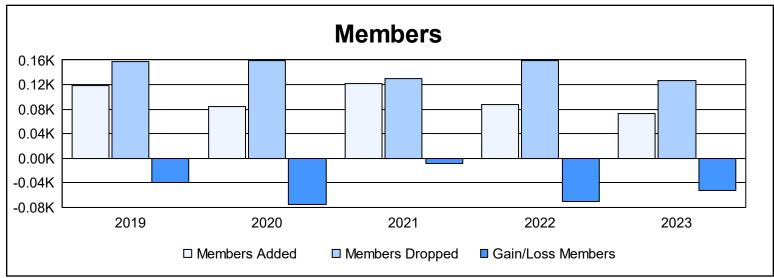
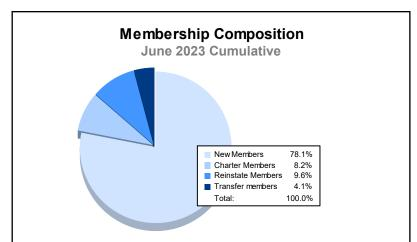
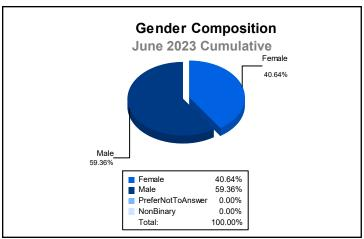
District 12 O As of June 2023 Cumulative

Year	New Clubs	Dropped Clubs	Gain/ Loss Clubs	New Members	Charter Members	Reinstate Members	Transfer Members	Total Member Added	Total Members Dropped	Gain/ Loss Members
2018-2019	0	2	-2	102	7	2	8	119	158	-39
2019-2020	0	0	0	64	2	6	12	84	159	-75
2020-2021	1	1	0	83	27	8	3	121	129	-8
2021-2022	0	2	-2	78	3	2	5	88	159	-71
2022-2023	0	1	-1	57	6	7	3	73	126	-53
Average	0	1	-1	77	9	5	6	97	146	-49









MBR0065 Page 2 of 2 3/6/2024 2:31:06PM